Lesson

Teachers and friends

1 Who are these people? Write two sentences for each number.

Kim są te osoby? Napisz dwa zdania w każdym punkcie.

1. This is my computer partner. His name is Jack.

This is my computer partner, Jack. Jack is my computer partner.

- 2. This is my best friend. Her name is Laura.
- 3. This is my Maths teacher. His name is Mr Larson.
- 4. This is my classmate. Her name is Maggie.










2 Complete the dialogues with the questions in the box. Uzupełnij dialogi pytaniami z ramki.



- 1. A Who's this?
 - **B** My classmate.
- 2. A
 - **B** Her name is Emily.
- 3. **A** _____
 - **B** This is my friend, Larry.

 - **B** His name is Mr Fuller.
 - **B** My coach.
 - - **B** Her name is Ms Patterson.



1 Complete the chart with the words in the box.

Uzupełnij tabelkę wyrazami z ramki.

People at school	Stars
	actor
	·

2 Match the pictures to the sentences. Then write sentences with the words from the Stars column in Ex. 1.

Dopasuj zdjęcia do zdań. Następnie napisz zdania z wyrazami z kolumny Stars z ćw. 1.



 $\mathbf{2}$.

4.



a. This is Brad Pitt. <u>He's my favourite actor.</u>

b. This is Mickey Mouse.

3.





c. This is Cristiano Ronaldo.

- d. This is Rafael Nadal.
- e. This is Alicia Keys.

7 Birthdays


1 Write the numbers.

Napisz cyfry słownie.

1. (7)	5. (12)	9. (4)
2. (18)	6. (3)	10. (16)
3. (20)	7. (19)	11. (8)
4. (6)	8. (11)	12. (1)

2 Circle the correct words to complete the dialogue.

Zakreśl prawidłowe wyrazy i uzupełnij dialog.



3 Write questions. Use the information in the chart. Napisz pytania. Użyj informacji z tabelki.

	Lisa	Jeff	Keiko	Peter
11				
12				
13			\checkmark	
14		\checkmark		

- 1. **Q:** *How old is Jeff?* **A:** He's fourteen.
- 2. **Q:** ________ **A:** She's eleven.

- 3. **Q:**_____
- A: He's twelve.
- 4. **Q:** _
 - **A:** She's thirteen.

3. Lisa is seventeen.

4 Correct the sentences. Use the information in the chart in Ex. 3. Popraw zdania. Użyj informacji z tabelki w ćw. 3.

1. Peter is eleven.

Peter isn't eleven. He's twelve.

2. Jeff is twelve.

4. Keiko is ten.



1 Match the questions to the answers. Dopasuj pytania do odpowiedzi.



- 1. Where are you from? _____
- 2. Where's John from?
- 3. Maria's from Italy, right? _____
- 4. You're from China, right? _____
- 5. Where's she from?
- 6. He's from Portugal, right? _____

- a. She isn't from Italy. She's from Spain.
- b. I'm from Poland.
- c. I'm not from China. I'm from Japan.
- d. He's from France.
- e. He isn't from Portugal. He's from Canada.
- f. She's from the USA.

2 Complete the names of the countries.

Uzupełnij nazwy krajów.

Pond		a n	сe	G	a n y	/	vakia	S	_ n
Au	_lia	C	_d a	P o	_gal	Ita	_	J	_n

3 Write questions and answers.

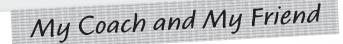
Napisz pytania i odpowiedzi.

- 1. she? / Australia
 - A Where's she from?
 - B She's from Australia.
- 2. he? / the UK
 - Α_____
 - B _____
- 3. she from France, right? / from Canada
 - Α_____
 - В

- 4. you? / Germany
- - Α_____
- B ____
- 5. you from Italy, right? / from Spain
 - Α В_____
- 6. he? / Portugal
 - Α _____
 - В

Get Connected

 Read the article quickly. Underline the names and nicknames. Przeczytaj szybko artykuł. Podkreśl imiona i przezwiska.





This is my basketball coach, Ms Dubois. She's my French teacher, too. Her nickname is Coach D. Her favourite sports

are basketball, football and tennis. She isn't from the USA. She's from France. I think she's really funny. She's my favourite teacher. And she's my favourite coach, too!



Here's a photo of my best friend, Rafael. His nickname is Rafi. He isn't from the UK. He's from

Spain. His favourite TV showis *The X Factor*. His favouriteactor is Antonio Banderas.He likes cartoons. His favouritecartoon character is Shrek.

2 Read the article in Ex. 1 slowly. Circle the words to complete the sentences. Przeczytaj powoli artykuł w ćw. 1. Zakreśl wyrazy i uzupełnij zdania.

- 1. Ms Dulpy is a ((basketball)/ football) coach.
- 2. She's a (star / French) teacher.
- 3. Her (surname / nickname) is Coach D.
- 4. Rafael isn't from (the UK / Spain).
- 5. He likes (cartoons / football).
- 6. His favourite (cartoon character / TV star) is Shrek.

3 Match the words to the meanings.

Dopasuj wyrazy do znaczeń.

- 1. Spain <u>b</u> a. a sport
- 2. French _____ b. a country
- 3. *The X Factor* _____ c. a school subject
- 4. Shrek _____ d. an actor
- 5. tennis _____ e. a TV show
- 6. Antonio Banderas _____ f. a cartoon character

Unit 2 Check Yourself

1 Choose the correct responses. Wybierz prawidłowe odpowiedzi.



- A What's her name?
- B <u>Her name is Dina.</u>
- \Box I'm Lisa.
- Her name is Dina.



A Who's your favourite actor?

- В
- □ Johnny Depp.

 \Box He's my classmate.



A Who's this?

В

В

His English teacher is Mrs Kramer.My best friend.



A What's her name?

☐ Her name is Jenny.

 \Box She's my tennis partner.

2 Complete the questions with the words in the box. Then answer the questions with your own information.

Uzupełnij pytania wyrazami z ramki. Następnie odpowiedz na pytania informacjami o sobie.

• • • • • •		oest 🗹 English	🗆 first	□ football		
1.	Q: A:	Who's your <u>English</u>	teacher?		2: What's your	name?
2.	Q: A:	Who's your favourite _	play		2: Who's your _ A:	friend?

3 Who are your favourite stars? Complete the chart.

Kim są twoje ulubione gwiazdy? Uzupełnij tabelkę.

Star	Name	Sentence
1. model	Anja Rubik	She's my favourite model.
2. singer		
3. football player		
4. actor		
5. cartoon character		



4 Label the pictures with the words in the box. Wpisz wyrazy z ramki pod zdjęciami. best friend □ model I football coach actor □ basketball player □ cartoon character □ singer □ teacher 1. football coach 2. 3. 4. 6. 7. 8. 5. **5** Write questions. Napisz pytania. 4. **Q:** 1. Q: _____ **A:** I'm eleven. **A:** He's my English teacher. 2. **Q:** ____ 5. **Q:** A: She's from Australia. **A:** His name is Charlie. 3. **Q:** 6. **Q**: A: My name is Jeremy. A: She isn't fifteen. She's thirteen. 6 Read the text about Paulina and write *True* or *False*. Then correct the false sentences. Przeczytaj tekst o Paulinie i napisz *True* lub *False*. Następnie popraw nieprawdziwe zdania. 1. Paulina is from Spain. Hi. I'm Paulina. My nickname False. She isn't from Spain. She's from Portugal.

- 2. Her nickname is Pili.
- 3. She's eleven.
- 4. Ala is her classmate.
- 5. Ala is from the UK.

Hi. I'm Paulina. My nickname is Pili. I'm from Portugal. I'm 10 years old. My favourite actor is Penelope Cruz. Ala is my e-pal. She's from Poland. She's 11.

Units 1-2 Get It Right!

1 Choose the correct responses. Wybierz prawidłowe odpowiedzi.

- 1. A My name's Sam.
 - B My name's Oliver.
 - \Box My name's Sam.
 - ☐ My name's Oliver.
- 2. A I'm from Canada.
 - Β__
 - ☐ I'm from Canada, too.
 - \Box I'm from the UK, too.
- 3. A I'm eleven.

В

- \Box I'm twelve.
- \Box I'm twelve, too.
- 4. A I like football.
 - Β___
 - \Box I like volleyball. I like football, too.
 - \Box I like volleyball, too. I like football.

2 Look at the chart. Write the sentences. Use 's instead of is.

Popatrz na tabelkę. Napisz zdania. Użyj formy 's zamiast is.

1. My nickname		from the UK.
2. Prince William	•	her favourite actor.
3. Emma	is	my favourite cartoon character.
4. Shrek		my best friend.
5. Johnny Depp		Matti .

My nickname's Matti.




Get It Right!

3 Circle the correct words to complete the sentences.

Zakreśl prawidłowe wyrazy i uzupełnij zdania.



This is my best friend.
 (Her)/ His name's Jennifer.
 (She)/ He is 12.



 This is my favourite actor. Her / His first name is Taylor. She / He is from the USA.



 This is my favourite cartoon character. Her / His name is Hector. His / He's nickname is Mr Smart.



 This is my favourite classmate. Her / His name is Klara. She's / Her 10.



 This is my football coach, Mr Talar. Her / His name is Oscar. He's / His favourite football player is Cesc Fabregas.

Fly high! Be a quiz	whizz!
Get It Right! Find eight words. Use th	nree words to complete the sentences.
francenicknameh	epolandshehisfavouriteher
	's from Spain.
I. Jenny, this is Pedro.	
 Jenny, this is Pedro. A I'm from Poland. 	I'm from, too. Tomnickname is Speedy.