SECOND EDITION

facezface

Pre-intermediate Teacher's Book

CAMBRIDGE UNIVERSITY PRESS

Chris Redston & Jeremy Day with Gillie Cunningham



> CAMBRIDGE UNIVERSITY PRESS Cambridge, New York, Melbourne, Madrid, Cape Town, Singapore, São Paulo, Delhi, Tokyo, Mexico City

Cambridge University Press The Edinburgh Building, Cambridge CB2 8RU, UK

www.cambridge.orgw
Information on this title: www.cambridge.org/9781107633308

© Cambridge University Press 2012

This publication is in copyright. Subject to statutory exception and to the provisions of relevant collective licensing agreements, no reproduction of any part may take place without the written permission of Cambridge University Press.

First published 2012

Printed in the United Kingdom at the University Press, Cambridge

A catalogue record for this publication is available from the British Library

ISBN 978-1-107-63330-8 Pre-intermediate Teacher's Book with DVD ISBN 978-1-107-42207-0 Pre-intermediate Student's Book with DVD-ROM ISBN 978-1-107-60353-0 Pre-intermediate Workbook with Key ISBN 978-1-107-60352-3 Pre-intermediate Workbook without Key ISBN 978-1-107-42209-4 Pre-intermediate Class Audio CDs (3)

Cambridge University Press has no responsibility for the persistence or accuracy of URLs for external or third-party internet websites referred to in this publication, and does not guarantee that any content on such websites is, or will remain, accurate or appropriate. Information regarding prices, travel timetables and other factual information given in this work is correct at the time of first printing but Cambridge University Press does not guarantee the accuracy of such information thereafter.



Contents

Welcome to face2face Second edition!

face2face Second edition	p4
face2face Second edition Pre-intermediate Components	р4
New features of face2face Second edition Pre-intermediate	
A Guide to the Student's Book	p5 p6
Teacher's DVD Instructions	
	p10
Self-study DVD-ROM Instructions	p11
The Common European Framework (CEFR)	p14
English Vocabulary Profile	p15
CEFR Tables: Listening	•
and Reading	p16
CEFR Tables: Speaking	
and Writing	p18
The face2face Approach	p20
Teaching Tips	p21
Classroom Activities and	
Games	p24

Teaching Notes

Lessons 1A-D	p26
Lessons 2A-D	p36
Lessons 3A-D	p44
Lessons 4A-D	p53
Lessons 5A-D	p61
Lessons 6A-D	p69
Lessons 7A-D	p77
Lessons 8A-D	p86
Lessons 9A-D	p95
Lessons 10A-D	p105
Lessons 11A-D	p114
Lessons 12A-C	p124

Photocopiable Materials						
Cla	ss Activities		7 Holidays	p203		
	uctions	p132	8 In the kitchen	p204		
1A	Ask me!	p148	9 Phrasal verbs	p205		
1B	Stress dominoes	p149	10 Clothes	p206		
1C	An active life?	p150	11 Phrases with <i>get</i>	p207		
2A	Richard Branson	p150	12 Money	p208		
2B	Husbands and wives	p153	,	•		
2C	Androcles and the lion	p153	Extra Reading			
3A	Guess the job	p155	Instructions	p209		
3C	Which word?	p157	1 National sports	p215		
3D	What do you know?	p158	2 Flash mobs	p216		
4A	Past participles bingo	p159	3 Famous first jobs	p217		
4B	The music party	p160	4 Two festivals	p218		
4C	Entertainment crossword	p162	5 Saving the tiger	p219		
5A	The crystal ball	p163	6 Birth order	p220		
5B	My personal future	p164	7 The Grand Canyon			
5C	Preposition pelmanism	p165	honeymoon	p221		
6B	Where's Emma staying?	p166	8 Life in Greenland	p222		
6C	Word formation snap	p168	9 Are you a good neighbour?	p223		
6D	Noughts and crosses	p169	10 Let's go shopping!	p224		
7A	Kanga Tours	p171	11 Famous art thefts	p225		
7B	Holiday habits	p171	12 What would you do?	p226		
7C	Ski Canada	p172	Otto alla Olailla			
8A	Rose Avenue	p174	Study Skills			
8B	What should I do?	p175	Instructions	p227		
8C	Find someone who	p176	1 Using a monolingual	- 004		
9A	Volunteers	p177	dictionary	p231		
9C	The new building	p179	2 Your vocabulary notebook	p232		
9D	Get rich quick!	p181	3 Reviewing vocabulary	p233		
_	Auction house	p183	4 Spelling rules	p234		
	www.irememberyou.com	•	5 Words with different meanings	p236		
	Articles snakes and	pios	meanings	p230		
100	ladders	p187	Progress Tests			
11B	Crime crossword	p188	Instructions	p237		
	The face2face newsroom	-	Answer Key and Audio Scripts	-		
	Echo questions dominoes	-	Progress Test 1	p241		
	Gap year travellers	p191	Progress Test 2	p242		
	Would you or	-	Progress Test 3	p243		
	wouldn't you?	p192	Progress Test 4	p244		
			Progress Test 5	p245		
Voc	abulary Plus		Progress Test 6	p246		
Instr	uctions	p193	Progress Test 7	p248		
1 Sp	oort	p197	Progress Test 8	p249		
2 W	eddings	p198	Progress Test 9	p250		
3 Jo	bs	p199	Progress Test 10	p251		
4 Describing films		p200	Progress Test 11	p252		
5 Pr	epositions	p201	Progress Test 12	p253		
6 Ph	ysical appearance	p202	•			

Welcome to face2face Second edition!

face2face Second edition

face2face Second edition is a general English course for adults and young adults who want to learn to communicate quickly and effectively in today's world. Based on the communicative approach, it combines the best in current methodology with innovative new features designed to make learning and teaching easier. Each self-contained double-page lesson is easily teachable off the page with minimal preparation.

The **face2face** Second edition syllabus integrates the learning of new language with skills development and places equal emphasis on vocabulary and grammar. The course uses a guided discovery approach to learning, first allowing students to check what they know, then helping them to work out the rules for themselves through carefully structured examples and concept questions.

There is a strong focus on listening and speaking throughout face2face Second edition. Innovative Help with Listening sections help students to understand natural spoken English in context and there are numerous opportunities for communicative, personalised speaking practice. The Real World lessons in each unit focus on the functional and situational language students need for day-to-day life.

This language can now be presented using video material on the Teacher's DVD. For more on the **face2face** approach, see p20.

All new language is included in the interactive *Language Summaries* in the back of the Student's Book and is regularly recycled and reviewed. Students can also review new language in the *Extra Practice* section in the Student's Book, on the Self-study DVD-ROM and in the Workbook.

The Student's Book provides approximately 80 hours of core teaching material, which can be extended to 120 hours with the inclusion of the photocopiable materials and extra ideas in this Teacher's Book.

The vocabulary selection in **face2face** Second edition has been informed by the *English Vocabulary Profile* (see p15) as well as the *Cambridge International Corpus* and the *Cambridge Learner Corpus*.

face2face Second edition is fully compatible with the *Common European Framework of Reference for Languages* (CEFR) and gives students regular opportunities to evaluate their progress. The Pre-intermediate Student's Book reviews CEFR A2 and takes students well into B1 (see p14–p19).

face2face Second edition Pre-intermediate Components

Student's Book with Self-study DVD-ROM

The **Student's Book** provides 48 double-page lessons in 12 thematically linked units, each with four lessons of two pages. Each lesson takes approximately 90 minutes (see p6–p9).

The Self-study DVD-ROM is an invaluable resource for students with over 300 exercises in all language areas and a Review Video for each unit, *My Test* and *My Progress* sections where students evaluate their own progress (see p11–p13) and an interactive Phonemic Symbols chart. In addition there is an e-Portfolio with *Grammar Reference*, *Word List*, *Word Cards*, plus a *My Work* section where students can build a digital portfolio of their work.

You can help students to get the most out of the Self-study DVD-ROM by giving them the photocopiable user instructions on p11–p13.

Class Audio CDs

The three Class Audio CDs contain all the listening material for the Student's Book, including drills, *Real World* conversations and the listening sections of the *Progress Tests* for units 6 and 12.

Workbook

The Workbook provides further practice of all language presented in the Student's Book. It also includes a 24-page Reading and Writing Portfolio based on the Common European Framework of Reference for Languages, which can be used either for homework or for extra work in class.

Teacher's Book with Teacher's DVD

This **Teacher's Book** includes *Teaching Tips*, *Classroom Activities and Games* and *Teaching Notes* for each lesson. There is also an extensive bank of photocopiable materials (see p3): 35 *Class Activities*, 12 *Vocabulary Plus* worksheets, 12 *Extra Reading* worksheets, 5 *Study Skills* worksheets and 12 *Progress Tests*.

The **Teacher's DVD** contains video presentation material for all the *Real World* lessons in the Student's Book, as well as printable PDFs of all the Teaching Notes and photocopiable materials (see p10). The DVD by default opens the Video menu, where you will find help on how to access the PDFs.

Website

Visit www.cambridge.org/elt/face2face for bilingual Word Lists, sample materials, full details of how **face2face** Second edition covers the grammatical and lexical areas specified by the CEFR and much more!

New Features of face2face Second edition Pre-intermediate



Fre-intermediate
Catallity Dark


Statistics Dark

NEW Teacher's DVD
with all the Real World
video presentation
material, Teaching Notes
and photocopiable
materials from this
Teacher's Book.

■ REALWORLD lessons in the Student's Book.

NEW Help with Pronunciation sections at the end of each unit in the Student's Book enable students to improve their pronunciation and help them to


communicate more






3 a VIDEO >7 CD2 >40 Look at the photo. Then watch or listen to three guests making complaints to the receptionist. What problems do they have?


b Watch or listen again. What are the receptionist's solutions to each guest's problems?






NEW Self-study DVD-ROM with over 300 practice exercises, Review Video, *My Test* and *My Progress* sections, e-Portfolio and much more!

A Guide to the Student's Book



Students can learn and check the meaning of new vocabulary in the interactive *Language Summary* for the unit in the back of the Student's Book.

There are practice activities immediately after the presentation of vocabulary to help consolidate the new language.




Help with Grammar sections encourage students to work out the rules of form and use for themselves before checking their answers in the interactive Language Summary for the unit.

Get ready ... Get it right! sections are structured communicative speaking tasks that focus on both accuracy and fluency. The Get ready ... stage provides the opportunity for students to plan the language and content of what they are going to say before Getting it right! when they do the communicative stage of the activity.

A Guide to the Student's Book

Lesson C VOCABULARY AND SKILLS lessons develop students' range of receptive skills by providing opportunities to see and hear new words and phrases in extended reading and listening texts.


Key vocabulary in listening and reading texts is pre-taught before students listen or read.



Help with Vocabulary sections encourage students to work out the rules of form and use of new vocabulary themselves, before checking in the interactive Language Summary for the unit.

The Pair and Group Work section at the back of the Student's Book provides numerous communicative speaking practice activities.

Students are often asked to refer to the *Audio and Video Scripts* in the back of the Student's Book to help develop their ability in both listening and pronunciation.



Add variety to your lessons by presenting Real World language visually using the new video clips on the **face2face** Second edition Pre-intermediate Teacher's DVD.

The continue2learn sections show students where they can continue practising and extending their knowledge of the language taught in the unit.


There is a full-page Extra Practice section in the back of the Student's Book, which provides revision of key language from the unit. Students can also monitor their progress by completing the Progress Portfolio, which is based on the requirements of the Common European Framework of Reference for Languages.

The Self-study DVD-ROM provides further practice activities, Review Video, drills, *My Test*, *My Progress* and e-Portfolio sections.

Teacher's DVD Instructions

The Teacher's DVD contains the *Real World* video presentation material as well as printable PDFs of all the Teaching Notes and photocopiable materials from this Teacher's Book.

- To play the *Real World* video presentation material you can use the DVD in a DVD player or in a computer. Insert the DVD and follow the instructions on the main menu.
- To access the PDFs on a Windows operating system, double-click My Computer.
 Right click on the CD/DVD drive and choose Explore. Open the "Teaching Notes and Photocopiable Materials" folder and double click on the PDFs you want to view or print.
- To access the PDFs on a computer with a Mac operating system, double-click on the DVD icon on the desktop. Open the "Teaching Notes and Photocopiable Materials" folder and double-click on the PDFs you want to view or print.



To view or print the Teaching Notes and photocopiable materials you will need a software program that can read PDFs such as Adobe® Reader®, which is free to download and install at www.adobe.com.